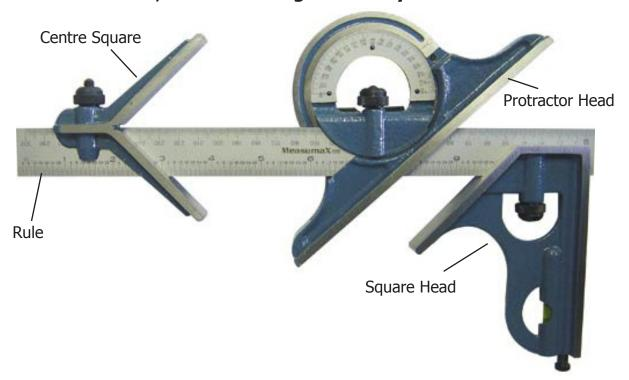



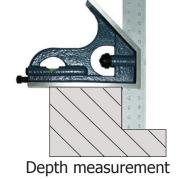
Operating Instructions for Combination Sets 35-200, 35-200A & High Accuracy 35-2005



- 1. When using the combination set always clean the surfaces with some light oil and a cloth before assembling the parts to the rule.
- 2. Choose the right measuring parts based on the practical application, then combine and fix the chosen parts to the rule.
- 3. When combining the square head with the rule, height, depth and square measurement can be performed as illustrated below.
- 4. When the centre square is combined with the rule, finding the centre of a round object can be easily achieved.
- 5. When the protractor head is attached to the rule angular measurement can be achieved for both setting an angle or checking an angle.







Centre Finder

Spare PartScrew spring and nut **Code 2125**



www.measumax.com



Square measurement